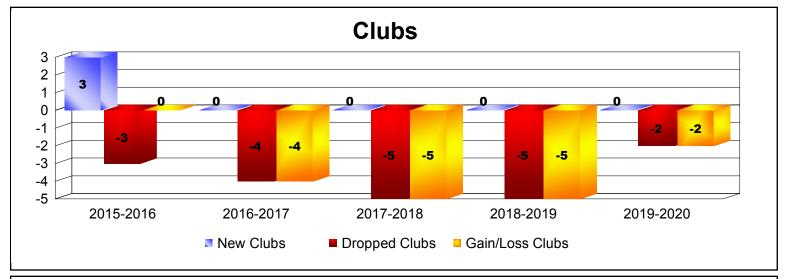
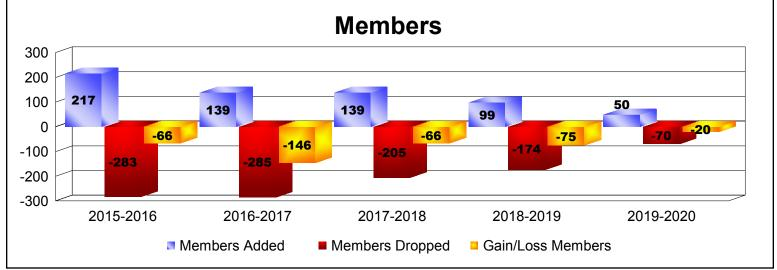
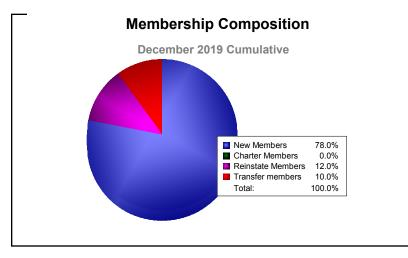
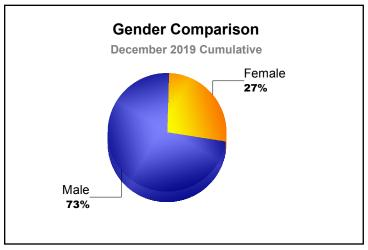
District 2 E1 As of December 2019 Cumulative

Year	New Clubs	Dropped Clubs	Gain/ Loss Clubs	New Members	Charter Members	Reinstate Members	Transfer Members	Total Member Added	Total Members Dropped	Gain/ Loss Members
2015-2016	3	-3	0	135	66	9	7	217	-283	-66
2016-2017	0	-4	-4	117	1	19	2	139	-285	-146
2017-2018	0	-5	-5	130	1	3	5	139	-205	-66
2018-2019	0	-5	-5	93	0	2	4	99	-174	-75
2019-2020	0	-2	-2	39	0	6	5	50	-70	-20
Average	1	-4	-3	103	14	8	5	129	-203	-75









MBR0065 Page 1 of 1 1/6/2020 4:31:12AM